### **TOWN OF PARADISE VALLEY**

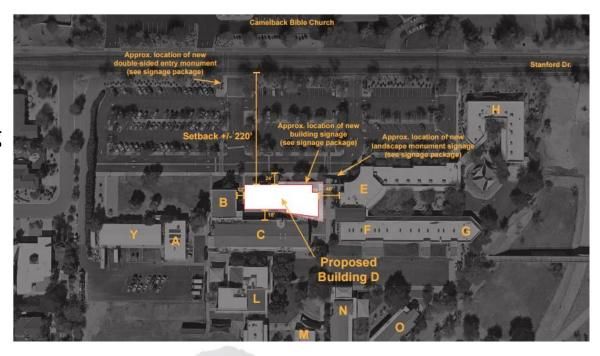
Phoenix Country Day School Administration Building, Signage, & Fencing



## Request

#### New

- Administration Building
- Fencing
- Signage





# Vicinity Map





## **Administration Building**

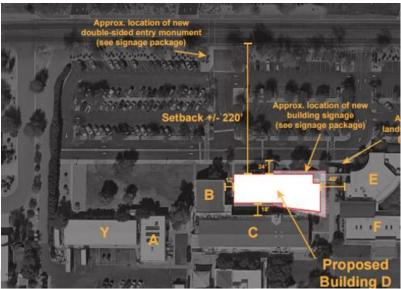
- 20 feet in maximum height
- 9,935 square feet in size. Replacing existing 2,700 square foot building.
  - 7908 square feet in size with an additional 2027 square feet of covered exterior space
- Setback approximately 220' from Stanford Drive in the same location as the existing administration building.





# Location of Admin Bldg













STREET VIEW - "BEFORE"

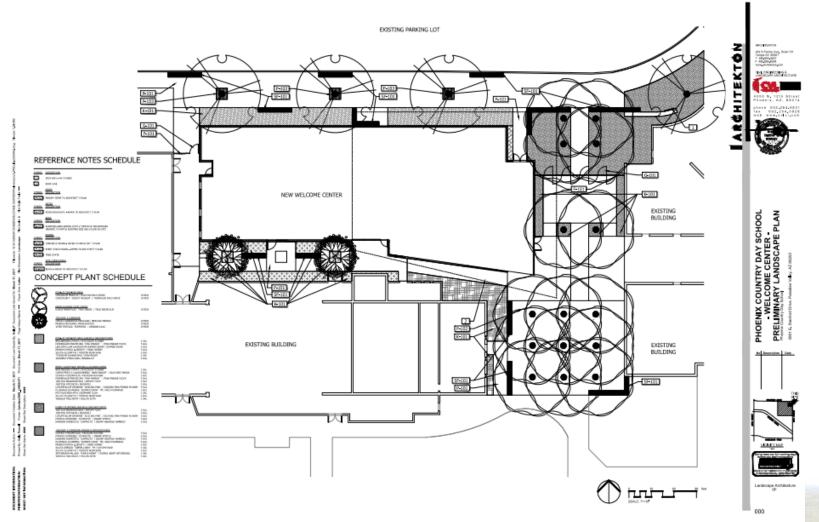




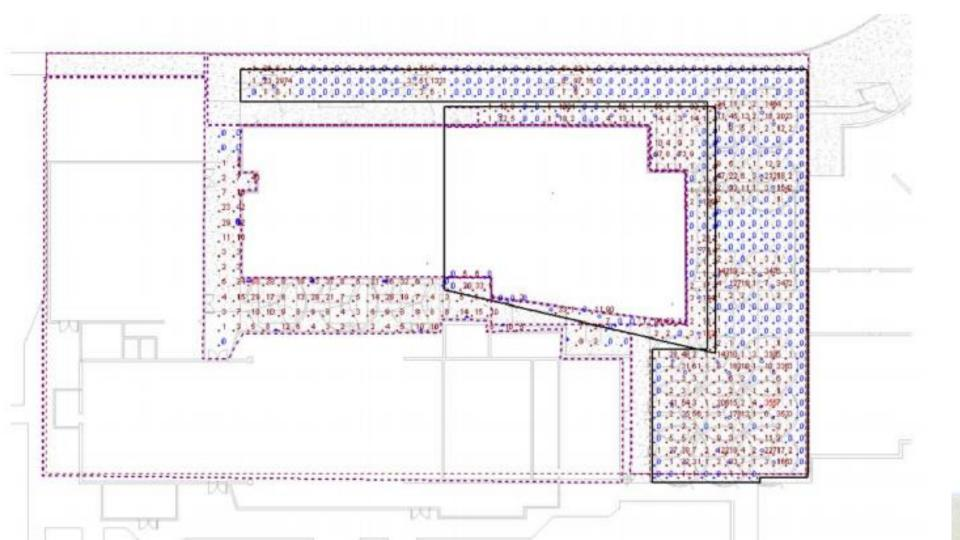


3 VIEW FRO

VIEW OF ENTRY



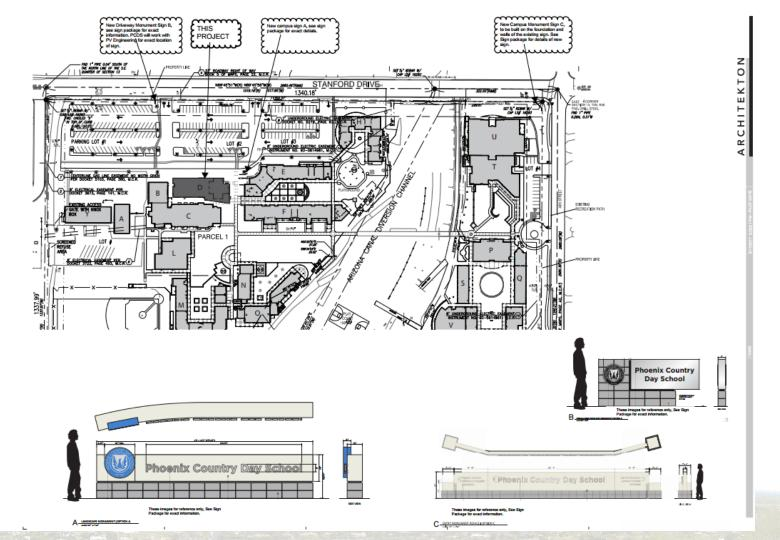




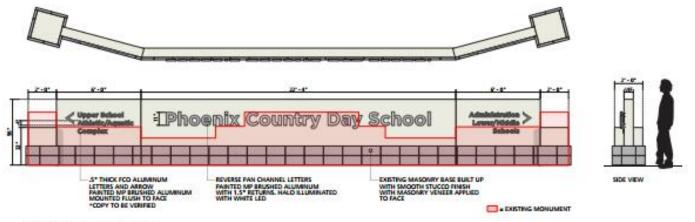
## Signage

- A new sign corner of Stanford and 40<sup>th</sup> Street. Replacing an existing sign
- An additional sign is proposed along Stanford at the main entrance to the school
- Identification signage proposed on administration building
- Ground mounted sign in front of the building











ENTRY MONUMENT REFACE | OPTION C



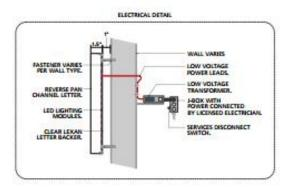


state ber a trer





#### LANDSCAPE MONUMENT | OPTION A





12" - 4" (148")

# Shepard Welcome Center



REVERSE PAIN CHANGE LETTERS PAINTED MATTHEWS BRUSHED ALUMINUM WITH 1.5" RETURNS, HALD ILLUMINATED WITH WHITE LED

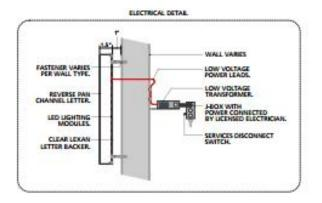
WELCOME CENTER ID

# Shepard Welcome Center

**ELUMINATED NIGHT/NEW** 



**EXAMPLE OF LETTERS** 



## Fencing

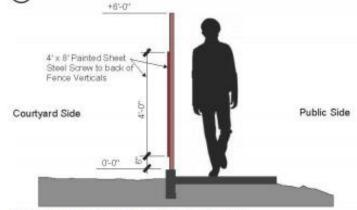
- For security new fencing is proposed between the administration building and the buildings on each side
- Fencing will match the existing fencing throughout the campus
- Additional fence screen will be placed at the Arts and Sciences Building







ARTS & SCIENCES BUILDING COURTYARD FENCE "AFTER"





ARTS & SCIENCES BUILDING COURTYARD FENCE

### Statement Of Direction

- The Planning Commission shall focus their review on the visible effects the amendment may have on the neighbors. In particular, the Planning Commission shall focus their review on:
  - Lighting, landscape buffers, screening of mechanical equipment, signage and height of the new administration building. Currently the building is proposed at 27 feet. Planning Commission shall review the height in light of the use; particularly, if 27' is the appropriate height for this one-story office building. Any architectural features greater than 27' shall be evaluated by the Planning Commission for appropriateness to the overall design.
  - Location, lighting, and type of proposed new signage located on the property/campus and that it shall meet all current and proposed lighting standards.
  - Excessive fencing is discouraged and shall be limited to what is needed to secure the campus. Fencing shall meet all current and proposed Zoning Ordinance standards.

18

## Questions?

